Family Literacy in the U.S.: Where are we in 2021?

Carol Clymer, Jungeun Lee, and Beth McLean Goodling Institute for Research in Family Literacy Penn State University

NCFL Virtual Conference, October 2021





Welcome & Introductions



Carol Clymer Co-Director Goodling Institute for Research in Family Literacy



Beth McLean

Assistant Teaching Professor



Jungeun Lee Assistant Teaching Professor

Agenda

- Overview of our project
- Data from survey of state directors of adult education
- Data from survey of local Family Literacy(FL) programs
- Takeaways and discussion



Updating Findings from 2017 Report

Goodling Institute's original report on FL programming (2017)

Overview of 2017 Report

- Purpose of report was to determine if AEFLA funds were used to continue FL programming after Even Start demise.
- Information gathered from 47 states plus District of Columbia (D.C.).
- Eleven states & D.C. fund FL at varying levels (AEFLA, state).
- Most states use braided funding.
- Eight of 11 states and D.C. required four components (Adult education, parent education, interactive literacy activities, early childhood).

Changing the Course of Family Literacy: <u>https://ed.psu.edu/sites/default/files/inline-files/Policy%20Paper%201-10-17%20FINAL%20REV%208-15-17_1.pdf</u>

Updating Report in 2020-21

- Two different surveys sent out to all state AE directors & local family literacy programs (convenience sample)
- Response Totals:
 - States: 47
 - Local Programs: 134

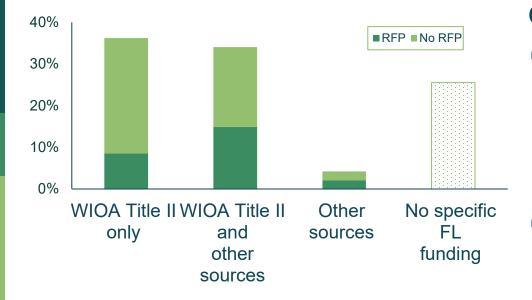


Data from State **Directors'** Survey



The number of states funding some form of family literacy

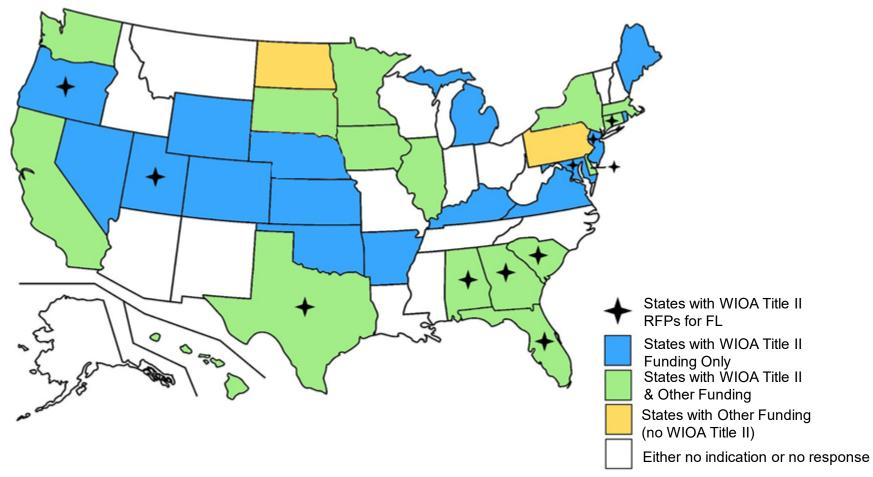
WIOA Title II & Other Funding Sources



Out of 47 states,

- 74% provide financial support for FL
 - 70% WIOA Title II
 - 4% Other state resources
 - 26%: RFP for FL
- 26% no indication of financial support for FL

FL Funding by State





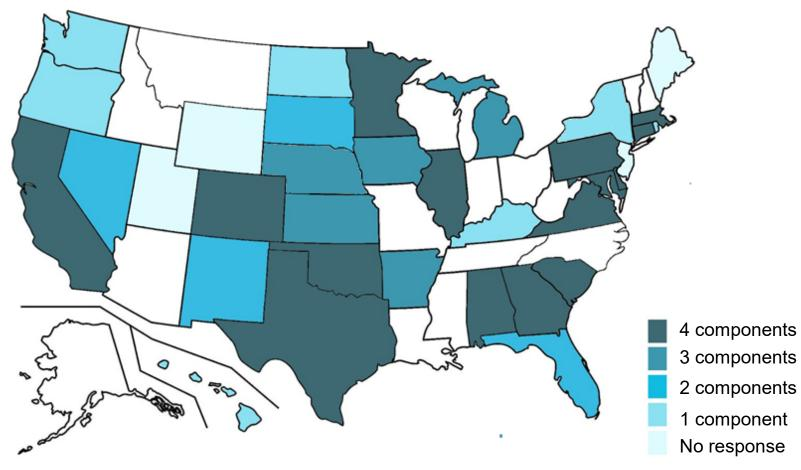
The number of states indicating they offer 4-component family literacy programming

Family Literacy: 4 Component Model

Family literacy based on Kenan's model of 4 components:

- Adult education
- Early childhood & school-age education
- Parent education
- Interactive literacy activities

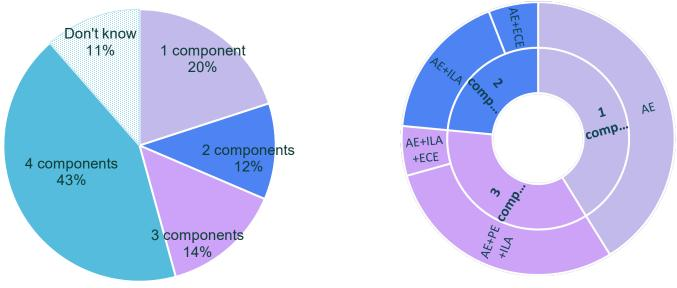
FL Components by State



FL Components by State

Of 35 states providing financial supports for FL:

- 43% offer ALL four components (n=15)
- 20% offer only AE component (n=7)



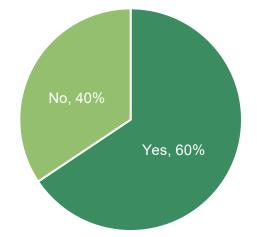
Number of FL components offered (n= 35)



The number of states collecting & managing outcome data for FL programs

Data Collected by States

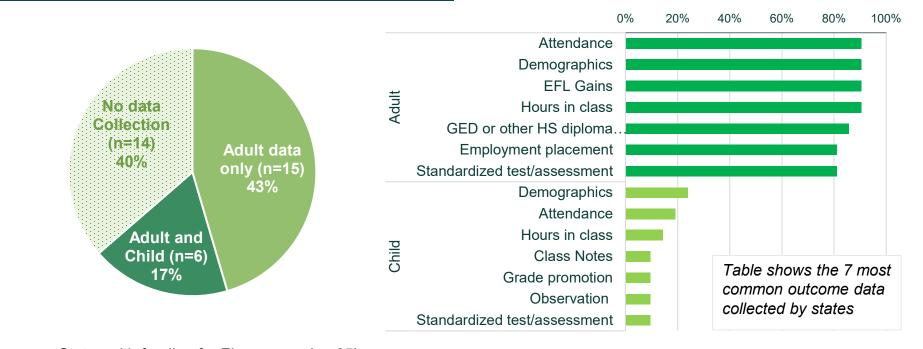
 21 states collect & manage outcome data for FL programs, including data on adult and child participation.



States funding for FL program (n=35)

States' Data Collection

 Outcome data include data on adult and child participation for FL program



States with funding for FL program (n= 35)

State's data collection for FL program (n= 21)

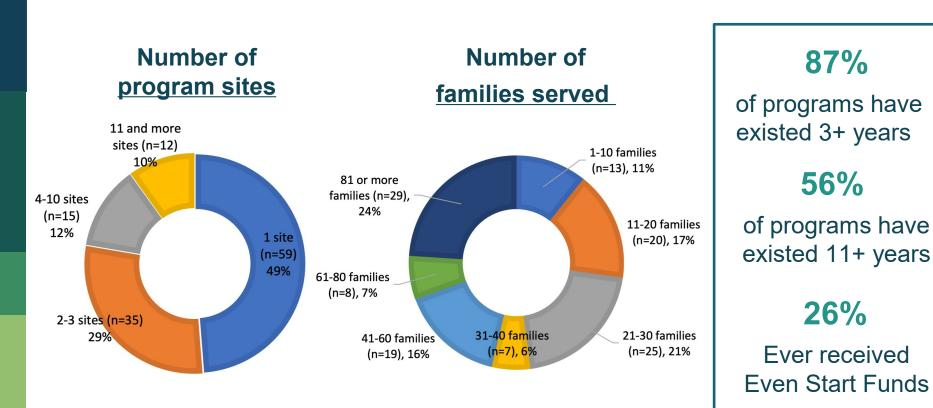


Data from Local **Organizations' Survey**

121

The number of organizations providing family literacy programs out of 134 local programs surveyed

Programs Overview



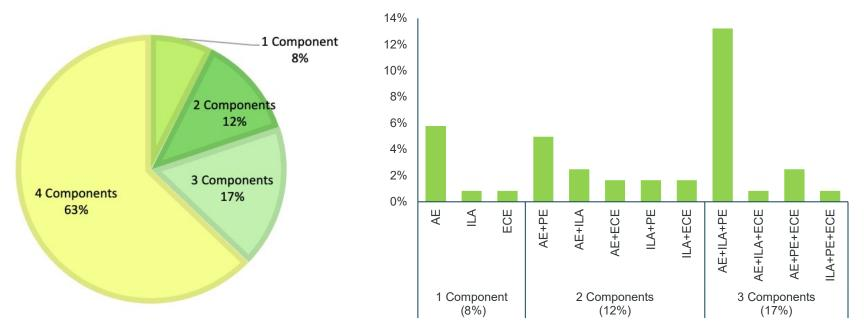


Percent of programs reporting they offer all 4 FL components

Components Offered



- 63% offer ALL four components (n=76)
- 8% offer only one component (n=9)



Number of components offered (n= 121)

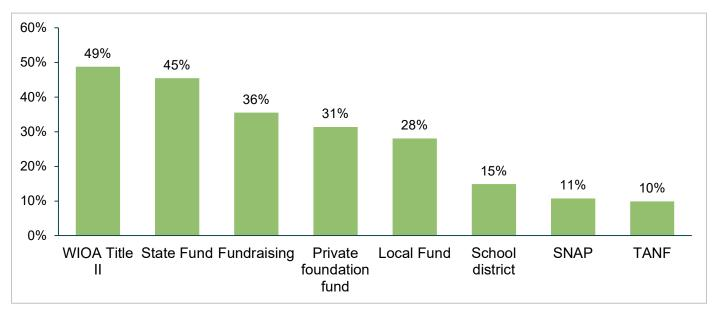


Average number of funding sources for FL programs

Types of Funding Sources Mostly Used

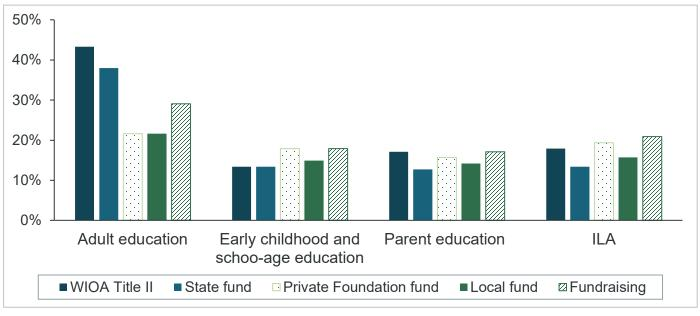
Other funding sources:

- Community Services Block Grants (7%)
- Family and Child Education (FACE) (6%)



Types of funding mostly used (n= 121)

Components & Their Funding Sources

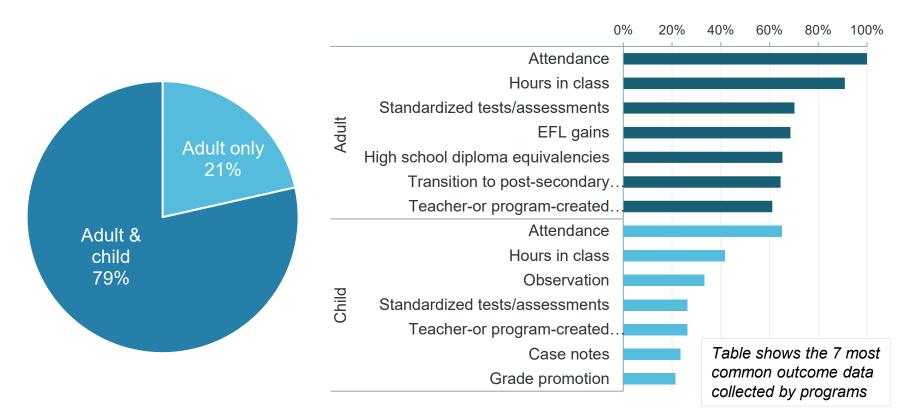


Types of funding used for each component (n= 121)

121

The number of programs collecting & managing outcome data for FL programs

Programs' Data Collection



Program's data collection (n= 121)



Our Takeaways

Our Takeaways

- A little more than half of local programs have been in service for a decade or more, suggesting that many programs have continued to offer FL services despite a changing funding landscape
- FL programming is very diverse
- Both states and programs braid together sources to fund family literacy

What are your questions and takeaways from the presentation?

Thank you!

For additional information:

Carol Clymer – cdc22@psu.edu Jungeun Lee – jpl5372@psu.edu Beth Grinder McLean – elg6@psu.edu



